



**39<sup>th</sup> Annual J.P. Morgan Healthcare Conference** Saqib Islam, Chief Executive Officer

January 12, 2021



NASDAQ: SWTX

### Forward-Looking Statements

This presentation may contain "forward-looking statements" within the meaning of the Private Securities Litigation Reform Act of 1995 relating to our business, operations, and financial conditions, including but not limited to current beliefs, expectations and assumptions regarding the future of our business, future plans and strategies, our development plans, our preclinical and clinical results and other future conditions. Words such as, but not limited to, "look forward to," "believe," "expect," "anticipate," "estimate," "intend," "plan," "would," "should" and "could," and similar expressions or words, identify forward-looking statements. New risks and uncertainties may emerge from time to time, and it is not possible to predict all risks and uncertainties. Any forward-looking statements in this presentation are based on management's current expectations and beliefs and are subject to a number of risks, uncertainties and important factors that may cause actual events or results to differ materially from those expressed or implied by any forward-looking statements contained in this presentation, including, without limitation, risks relating to: (i) the success and timing of our ongoing DeFi and ReNeu clinical trials, (ii) the success and timing of our product development activities and initiating clinical trials, (iii) the success and timing of our plans to research, discover and develop additional product candidates, (vi) our ability to enter into collaborations for the development of new product candidates, (vii) our ability to meet any specific milestones set forth herein, and (ix) uncertainties and assumptions regarding the impact of the COVID-19 pandemic on SpringWorks' business, operations, clinical trials, supply chain, strategy, goals and anticipated timelines.

Except as required by applicable law, we do not plan to publicly update or revise any forward-looking statements contained herein, whether as a result of any new information, future events, changed circumstances or otherwise. Although we believe the expectations reflected in such forward-looking statements are reasonable, we can give no assurance that such expectations will prove to be correct. Accordingly, readers are cautioned not to place undue reliance on these forward-looking statements.

For further information regarding the risks, uncertainties and other factors that may cause differences between SpringWorks' expectations and actual results, you should review the "Risk Factors" section(s) of our filings with the Securities and Exchange Commission.

Certain information contained in this presentation relates to or is based on studies, publications, surveys and other data obtained from third-party sources and our own internal estimates and research. While SpringWorks believes these third-party sources to be reliable as of the date of this presentation, we have not independently verified, and make no representation as to the adequacy, fairness, accuracy or completeness of, any information obtained from third-party sources. In addition, all of the market data included in this presentation involves a number of assumptions and limitations, and there can be no guarantee as to the accuracy or reliability of such assumptions. Finally, while we believe our own internal research is reliable, such research has not been verified by any independent source.



## SpringWorks Therapeutics is a Clinical-Stage Targeted Oncology Company





HUREN'S GE

- Two late-stage rare oncology programs in potentially registrational trials, each supported by strong clinical data
- Seven programs addressing large opportunities in genetically defined cancers in collaboration with industry leaders
- Leveraging strong development capabilities and shared-value partnerships to enhance portfolio value and become a partner of choice
- Led by an experienced management team with deep expertise in drug development and commercialization
- Well-capitalized to execute important value-driving milestones across both standalone and partnered programs

Our ambition is to ignite the power of promising science to unleash new possibilities for patients



## Advancing Diversified Clinical Pipeline of Targeted Oncology Programs

	Preclinical	Phase 1	Phase 2	Phase 3	Collaborator
Nirogacestat (Gamma Secretase Inhi	bitor)				
	Monotherapy (adult study)			> DeFi	
Desmoid Tumors*	Monotherapy (pediatric study)				CHILDREN'S ONCOLOGY GROUP
Relapsed/Refractory Multiple Myeloma	+ BLENREP (belantamab mafoc (BCMA ADC)	dotin)			gsk
	+ <b>Teclistamab</b> (BCMA Bispecific)				
	+ <b>PF-06863135</b> (BCMA Bispecific)				<b>P</b> fizer
	<b>+ ALLO-715</b> (BCMA CAR-T)				
	+ PBCAR269A (BCMA CAR-T)				PRECISION BIOSCIENCES
Mirdametinib (MEK 1/2 Inhibitor)					
NF1-Associated Plexiform Neurofibromas <sup>†</sup>	Monotherapy (pediatric and ad	ult study)	<b>(</b> ) ReNeu		
RAS/RAF Mutant and Other MAPK Pathway Aberrant Solid Tumors	<b>+ Lifirafenib</b> (RAF dimer inhibitor)				BeiGene
BGB-3245 (BRAF Fusion and Dimer I	nhibitor)				
BRAF Mutant Solid Tumors	Monotherapy				BeiGene <sup>(1)</sup>
Note: Nirogacestat = PF-03084014 and Mirdametinib = PD-032 * Received Orphan Drug, Fast Track and Breakthrough Thera † Received Orphan Drug and Fast Track Designations. (1) Being developed by MapKure, LLC, jointly owned by Spring	by Designations.				

(1) Being developed by MapKure, LLC, jointly owned by SpringWorks and BeiGene.

## Pipeline Provides Multiple Opportunities for Value Creation Across Three Distinct Oncology Segments



#### Late-Stage Rare Oncology

Two registrational trials ongoing, each supported by strong Phase 2 data and with best-in-class potential



Nirogacestat

Desmoid Tumors *Phase 3 topline data: 2Q21-3Q21* 



Nirogacestat Pediatric Desmoid Tumors Phase 2 trial initiated: 3Q20



**Mirdametinib** NF1-PN *Phase 2b trial update: 1Q21* 

#### 2 BCMA Combinations in Multiple Myeloma

Advancing nirogacestatas a cornerstone of BCMA combination therapy across three modalities



#### Nirogacestat + BLENREP BCMA ADC

Phase 1b initial clinical data: 2021

Nirogacestat + Teclistamab BCMA-CD3 Bispecific Phase 1 trial initiation: Early 2021



Nirogacestat + PF-06863135 BCMA-CD3 Bispecific Phase 1b/2 trial initiation: 1H21



Nirogacestat + ALLO-715 BCMA Allogeneic CAR-T Phase 1 trial initiation: 1Q21



**Nirogacestat + PBCAR269A** BCMA Allogeneic CAR-T *Phase 1 trial initiation: 1H21* 

#### **3** Biomarker-Defined Metastatic Solid Tumors

Precision oncology approach to highly prevalent cancers with near-term clinical POC readouts



#### Mirdametinib + Lifirafenib

RAS/RAF Mutant Solid Tumors Phase 1b/2 initial clinical data: 2021

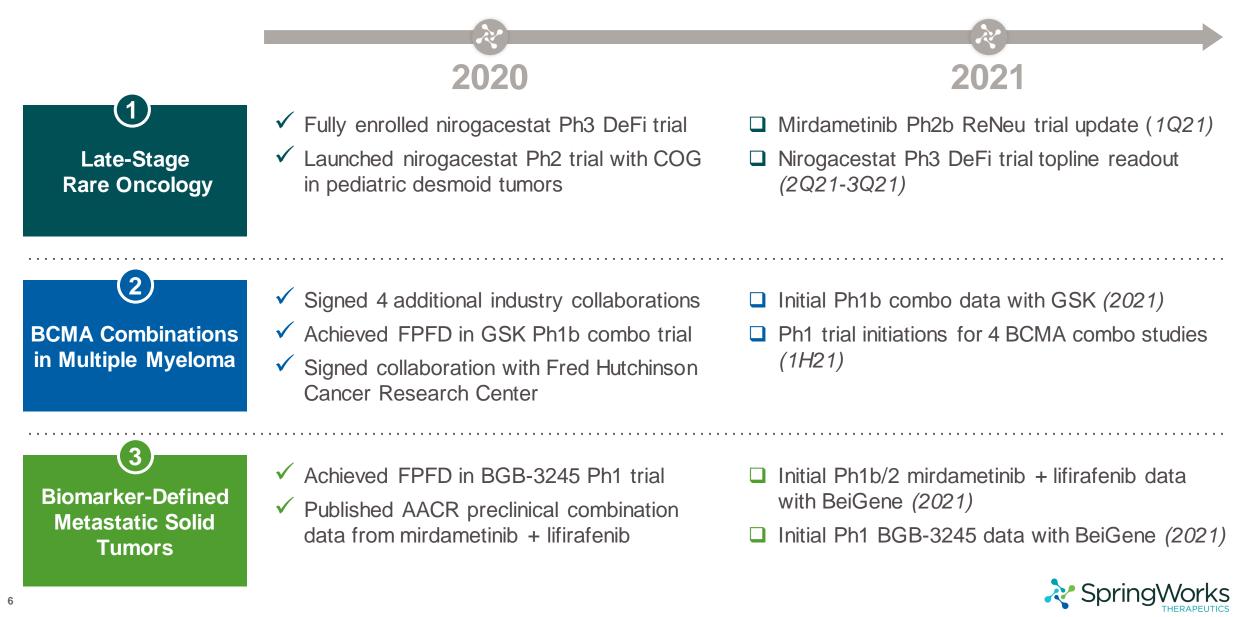


#### **BGB-3245**

RAF Mutant Solid Tumors Phase 1 initial clinical data: 2021



Successful Clinical and Operational Execution in 2020 Has Positioned SpringWorks for Multiple Important Data Readouts in 2021



Late-Stage Rare Oncology





Desmoid Tumors are Highly Morbid Soft Tissue Tumors that are Poorly Responsive to Surgical Interventions and Off-Label Therapies

#### Desmoid tumor patients present with significant morbidities

- Can manifest throughout the body including in the extremities, the head and neck region, intra-abdominally, and the thoracic region
- Patients can experience long-lasting pain due to nerve compression or tumor pressure, disfigurement, and restricted range-of-motion

#### No currently approved therapies and limited treatment options

- Post-surgical resection recurrence in up to 70%
- Off-label systemic therapies are poorly tolerated with inconsistent efficacy
- Physicians often adopt a watchful waiting approach

#### ~1,000-1,500 newly incident patients per year in US

- Young patient population, with tumors more commonly diagnosed in the third and fourth decades of life
- ~5,500-7,000 patients actively receiving treatment in the US in any given year

Spring Works

Source: Penel et al., *European Journal of Cancer*, 2017; Tsagozis et al., *Annals of Medicine & Surgery*, 2017; SpringWorks market research.

## Nirogacestat: A New Paradigm for Patients With Desmoid Tumors



Nirogacestat is an oral, selective gamma secretase inhibitor with over 10 years of clinical experience (approximately 300 subjects exposed)



Clinical activity observed in Phase 1 and Phase 2 trials in desmoid tumors independent of prior lines of therapy and underlying mutation



Generally well tolerated compound with evidence of being suitable for multi-year daily dosing



Received Fast Track and Breakthrough Therapy Designations from FDA and Orphan Drug Designation from both FDA and European Commission

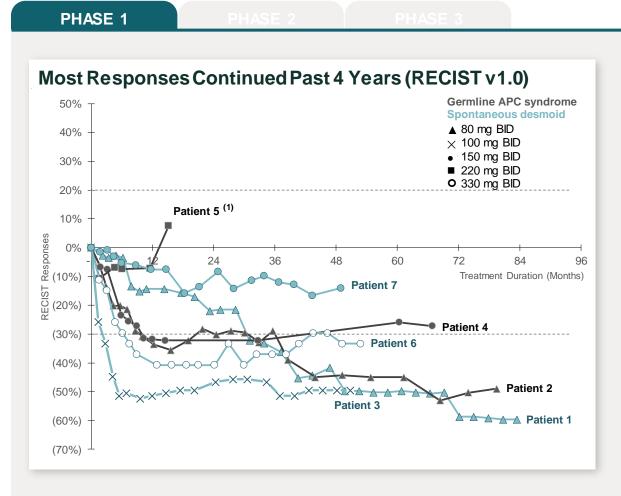


US Composition of Matter and Method of Use patents provide protection to 2039

Phase 3 DeFi trial fully enrolled and topline data anticipated in 2Q-3Q 2021



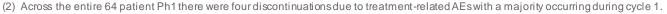
## Initial Clinical Activity of Nirogacestat Observed in Desmoid Tumors



- All evaluable desmoid tumor patients in the study responded to nirogacestat treatment <sup>(1)</sup>
  - Disease Control Rate (DCR): 100%
  - Objective Response Rate (ORR): 71.4%
     (5/7 evaluable desmoid patients)
  - Median PFS (mPFS): Not reached by publication date due to lack of tumor progression events
- Median Duration of Treatment was 49.5 months at publication
  - Of the 7 evaluable desmoid patients on study, none discontinued due to AEs <sup>(2)</sup>

Note: Disease control rate is percentage of patients experiencing objective response or stable disease on therapy as measured by RECIST v1.0. Source: Villalobos, Annals of Surgical Oncology, 2018; Messersmith, Clinical Cancer Research, 2015.

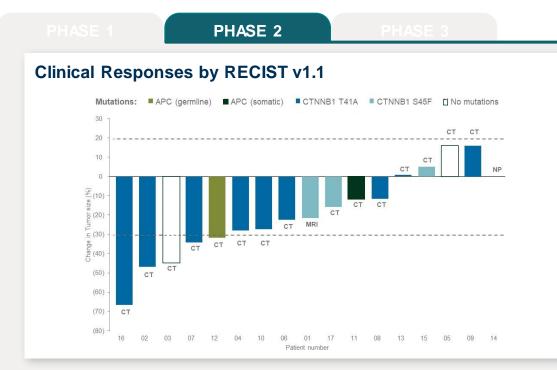
(1) Per investigator "the only patient with clinical progression received PF-03084014 (220 mg BID) for 15.2 months and exhibited significant clinical improvement on therapy."



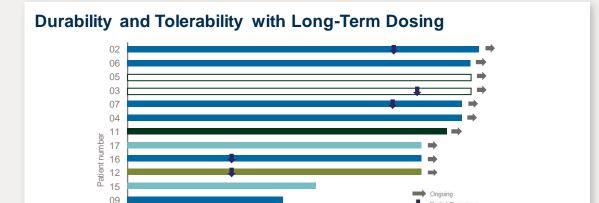
10



## Encouraging Clinical Activity and Tolerability Observed in NCI-Conducted Phase 2 Trial in a Heavily Pre-Treated and Progressing Patient Population



- mPFS: Not reached by publication date due to lack of tumor progression events
  - At time of enrollment, all patients had progressing tumors
  - Patients failed a median of 4 prior lines (1-9) of systemic therapy <sup>(1)</sup>
  - ORR of 29.4% (5/17) with no Progressive Disease



59% of patients remained on treatment >2 years and 71% of patients stayed on drug for >1 year

20

15

- Median Duration of Treatment was >25 months at publication, with 5 patients continuing as of January 2021 (treatment duration of 5+ years in these patients)

25 Total number of cycles on treatment

- Well tolerated; only 1 discontinuation due to AE<sup>(2)</sup>

10

Note: Per RECIST 16/17 patients were evaluable. One treatment cycle = 150 mg BID continuously for 21 days. Patient #1 had a missing baseline measurement (but had MRI). Patient #14 was not evaluable per protocol, withdrew from study after cycle 1 due to travel requirements.

Source: Kummar et al., Journal of Clinical Oncology, 2017.

(1) 71% had received chemotherapy, 65% NSAIDs, and 59% TKIs; 4/5 partial responses had previously failed imatinibor sorafenib.

(2) Discontinuation due to grade 2 urticaria not responsive to dose reduction. No grade 4 events, all grade 3 events related to h ypophosphatemia, a known class effect easily reversible with oral supplements



## Double-Blind, Placebo-Controlled Phase 3 DeFi Trial Is Fully Enrolled

#### PHASE 1

12

#### PHASE 3

#### **Trial Summary**

- ~115 patients at ~50 sites in North America and Europe
- Open label extension for patients progressing on placebo
- 90% powered to show ~12 month PFS difference between nirogacestat and placebo<sup>(1)</sup>

#### **Summary of Endpoints**



- Primary Endpoint: Progression-freesurvival
  - ~50% of placebo patients expected to progress by 8 months <sup>(2)</sup>
  - Study designed to enable a potential interim analysis
- Secondary: Safety and tolerability, ORR, duration of response, volumetric tumor change (MRI), patient-reported outcomes



#### Full enrollment achieved in July 2020 and topline data expected 2Q - 3Q 2021

(1) A total of 51 events will provide 90% power and a 1-sided type 1 error rate of 0.025 (1-side hypothesis) to detect a difference between nirogacestat and placebo, assuming the median PFS



in the nirogacestat group is 20 months and 8 months in the placebo group. (2) Assumption based on placebo arm from sorafenib Ph3 trial presented at ASCO 2018.

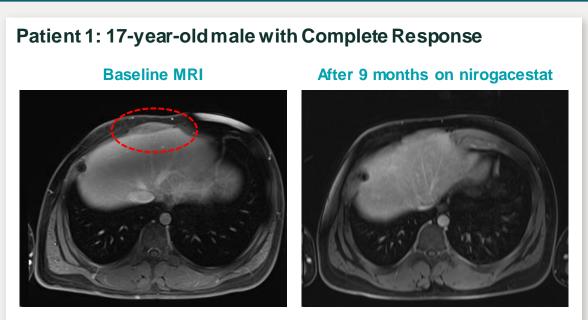
## Nirogacestat Clinical Activity Also Demonstrated in Pediatric and Young Adult Desmoid Tumor Patients

#### EXPANDED ACCESS PROGRAM

 Clinical benefit shown in four pediatric and young adult desmoid tumor patients who received nirogacestat (1 CR, 2 PR, and 1 SD)

	Patient 1	Patient 2	Patient 3	Patient 4
Age / Sex	17 yo male	4 yo male	19 yo female	2.5 yo female
APC Mutation	No	Yes	Yes	Yes
Prior Treatments	<ul> <li>Complete resection at 12 years old</li> <li>Sorafenib</li> </ul>	<ul> <li>Celecoxib</li> </ul>	<ul> <li>None</li> </ul>	<ul> <li>8 prior lines incl. sorafenib, pazopanib, chemo, cryo</li> </ul>
Tumor Response	CR	PR	SD	Initial PR; subsequent PD
Duration of Benefit	18 months <sup>(1)</sup>	17 months <sup>(1)</sup>	10 months <sup>(1)</sup>	6 months

- Nirogacestat was well tolerated; no grade 3 or 4 AEs
  - 90 mg/m<sup>2</sup> per dose BID (max. 150 mg per dose BID)



- Prior treatments include complete resection at 12 years old (experienced recurrence) and sorafenib (intolerable AEs and PD after discontinuation)
- Tumor volume regressed by 15% on MRI within 6 months of starting nirogacestat; tumor undetectable on imaging by 9 months

Announced collaboration with Children's Oncology Group in September 2020; Patients being enrolled in single arm Phase 2 trial to evaluate nirogacestat in pediatric desmoid tumors





## Plexiform Neurofibromas Are Painful, Disfiguring Tumors That Grow Along Peripheral Nerve Sheaths

# NF1-associated plexiform neurofibromas (NF1-PN) patients present with significant morbidities

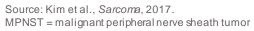
- NF1 mutations cause loss of neurofibromin, a key MAPK pathway repressor, leading to uncontrolled tumor growth across the body
- NF1-PN grow along nerves and can lead to extreme pain and disfigurement
- NF1 patients can experience neurocognitive deficits and developmental delays

#### MEK inhibitors have emerged as a validated class for NF1-PN treatment

 Surgical resection is challenging due to the infiltrative tumor growth pattern along nerves and can lead to permanent nerve damage and disfigurement

#### ~100,000 NF1 patients in the United States

- ~30-50% lifetime risk of developing plexiform neurofibromas in NF1 population
- NF1-PN can malignantly transform into MPNST, a diagnosis that has a 12-month survival rate of under 50%





## Mirdametinib: A Potentially Best-in-Class Therapy for Patients with NF1-PN



Mirdametinib is an oral, small molecule MEK1/2 inhibitor with clinical validation and over 250 subjects exposed to date



Encouraging safety and anti-tumor activity observed in Phase 2 investigator-initiated trial in adolescents and adults with NF1-PN



Granted Orphan Drug Designation for NF1 by FDA and European Commission and Fast Track Designation for NF1-PN by FDA

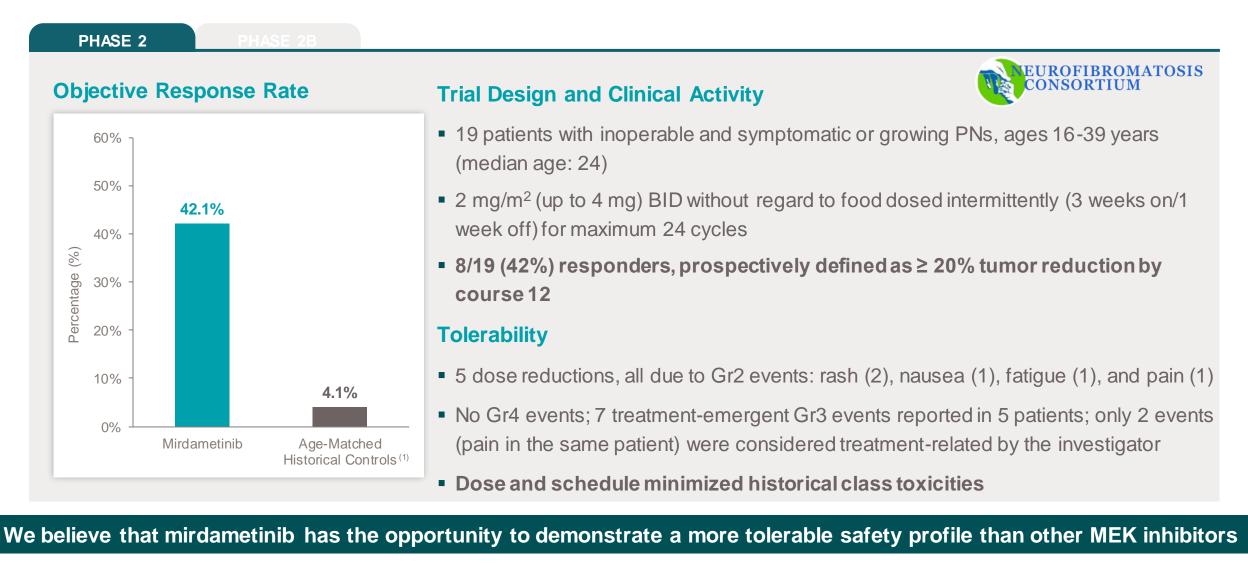


Compound potency, optimized dose/schedule, and lack of food effect may allow for a potentially differentiated profile compared to other MEK inhibitors

Phase 2b ReNeu trial is currently enrolling and update expected in 1Q 2021



# Mirdametinib: Encouraging Phase 2 Results with Potentially Differentiated Safety Profile vs. Other MEK Inhibitors



Source: Weiss, Children's Tumor Foundation 2017 Annual Meeting Presentation.

(1) In Nguyen et al. 2012, 95 NF1-PN patients had the volumes of single PN lesions monitored over time. Of these patients, 69 were greater than 16 years of age at the time of the initial assessment (range:

6 16.1 to 62.6 years), representing a total of 146 NF1-PN lesions. The duration of follow-up between scans ranged from 1.05 to 4.10 years (average: 2.40 years). Of the 146 lesions monitored, 6 were documented to have had a volumetric decrease of ≥20% (4.1%).



16

## Potentially Registrational Pediatric and Adult Phase 2b ReNeu Trial in Progress

PHASE 2

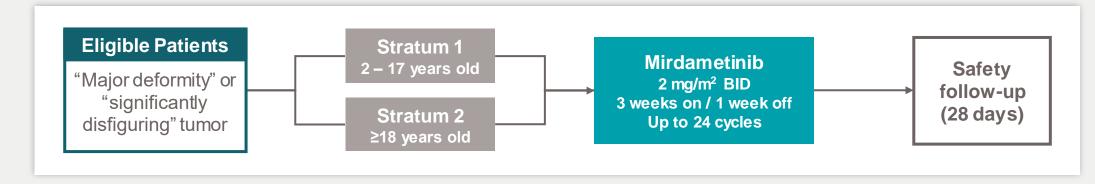
PHASE 2B

#### **Trial Summary**

- Enrolling ~100 patients in 2 strata (pediatrics, adults) across ~50 sites in North America
- 2 mg/m<sup>2</sup> BID dosing with intermittent course (4-week cycles of 3 weeks on, 1 week off) for up to 24 cycles
  - Maximum dose of 4 mg BID
  - Treatment duration designed to evaluate longer-term benefit of mirdametinib in NF1-PN

#### **Summary of Endpoints**

- **()**ReNeu
- Primary Endpoint: Objective response rate
- Secondary Endpoints: Safety and tolerability, duration of response, and quality of life assessments



Expect to provide a trial update in 1Q 2021



## **BCMA Combinations in Multiple Myeloma**



Nirogacestat has the potential to be a cornerstone of BCMA combination therapy Nirogacestat in Multiple Myeloma: A Potentially Best-in-Class Potentiator of BCMA Therapies

- Significant unmet need in multiple myeloma (MM), with ~27,000 new patients in the relapsed/refractory setting in the US each year
- Gamma secretase directly cleaves membrane-bound BCMA, a clinically validated multiple myeloma target across modalities (ADC, CAR T, bispecific)

 Strong preclinical results and emerging clinical data support combining gamma secretase inhibitors with BCMA therapies

- Pursuing broad collaboration strategy with industry-leading BCMA developers to advance potentially best-in-class combinations using nirogacestat
- Entered into a sponsored research agreement with Fred Hutchinson Cancer Research Center to further evaluate nirogacestat as a BCMA potentiator in MM

US Composition of Matter patents provide protection to 2039



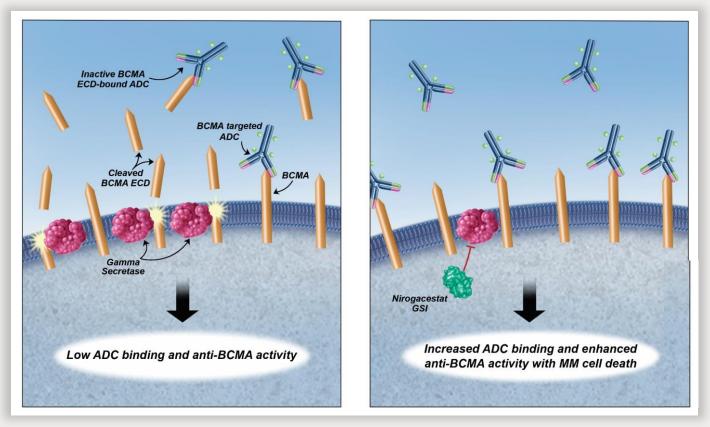
# Gamma Secretase Inhibition is Emerging as a Clinically Validated Mechanism to Potentiate BCMA Therapies

- Gamma secretase directly cleaves membrane-bound BCMA
  - BCMA has emerged as a promising target in multiple myeloma across modalities
- GSI can reduce cleavage of BCMA to improve activity of BCMA-directed therapies
  - GSI can limit soluble BCMA levels, which can interfere with the activity of BCMA-directed therapies
  - GSI can dramatically increase levels of BCMA expression on the cell surface, including in patients that have failed prior BCMA-directed therapies

 Preclinical and clinical data support combination approach

20

#### **MECHANISM OF ACTION OF NIROGACESTAT + BCMATHERAPY** (ADC SHOWN)



Source: Cowan et al., Abstract #204 "Efficacy and Safety of Fully Human BCMA CAR T Cells in Combination with a Gamma Secretase Inhibitor to Increase BCMA Surface Expression in Patients with Relapsed or Refractory Multiple Myeloma", ASH 2019; Eastman et al., Abstract #4401 "Synergistic Activity of Belantamab Mafodotin (anti-BCMA immuno-conjugate) with Nirogacestat (PF-03084014, gamma-secretase inhibitor) in BCMA-Expressing Cancer Cell Lines", ASH 2019; Green et al., Abstract #1856 "Response to BCMA CAR-T Cells Correlates with Pretreatment Target Antigen Density and Is Improved By Small Molecule Inhibition of Gamma Secretase", ASH 2019; Laurent et al., *Nat. Comm.*, 2015; Pont et al., *Blood*, 2019.



# Nirogacestat Inhibited BCMA Shedding, Upregulated BCMA Expression, and Enhanced Activity of BCMA ADC Up to ~3,000-Fold

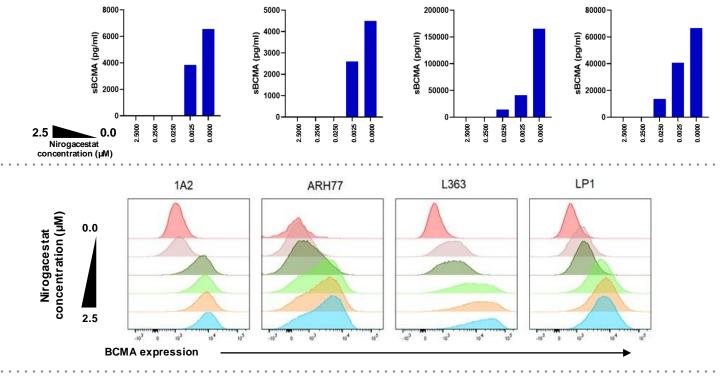
1A2

Nirogacestat inhibited cleavage of membrane-bound BCMA and shedding of soluble BCMA ECD

Nirogacestat rapidly and significantly upregulated BCMA cell surface expression levels

2

3



ARH77

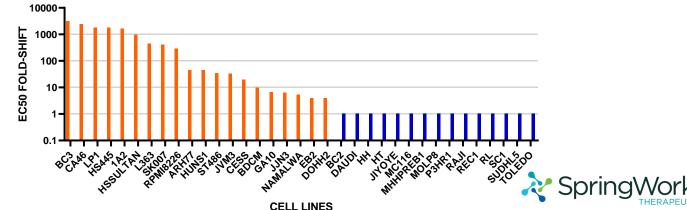
L363

LP1

Nirogacestat enhanced multiple myeloma cell killing activity of BCMA ADC by up to ~3,000-fold

Note: ECD = extracellular domain; ADC = antibody-drug conjugate; MM = multiple myeloma. Source: Eastman et al., Abstract #4401 "Synergistic Activity of Belantamab Mafodotin (anti-BCMA

21 immuno-conjugate) with Nirogacestat (PF-03084014, gamma-secretase inhibitor) in BCMA-Expressing Cancer Cell Lines", ASH 2019.



## Five Clinical Collaborations Signed Across BCMA-Targeted Modalities



### Nirogacestat (GSI)

#### - +

#### Antibody-Drug Conjugate

## BLENREP



(belantamab mafodotin)

- BLENREP is first FDA approved BCMAtargeted therapy
- Clinical collaboration signed in June 2019
- Combination study initiated in June 2020 as part of GSK's DREAMM-5 trial
- Expect to report initial clinical data in 2021

### **Bispecific Antibodies**

#### Teclistamab

- Clinical collaboration signed in September 2020
- Expected Janssen-sponsored Phase 1 trial initiation: early 2021

#### PF-06863135

- Clinical collaboration signed in October 2020
- Expected Pfizer-sponsored Phase 1b/2 trial initiation: 1H21

#### **CAR T-Cell Therapies**

#### ALLO-715

janssen 🔰

Pfizer



- Clinical collaboration signed in January 2020
- Expected Allogene-sponsored Phase 1 trial initiation: 1Q21

#### PBCAR269A



- Clinical collaboration signed in September 2020
- Expected Precision-sponsored Phase 1 trial initiation: 1H21



## **Biomarker-Defined Metastatic Solid Tumors**



## Mirdametinib in *RAS/RAF* Mutant Solid Tumors: Advancing Potentially Best-in-Class MEK/RAF Dimer Inhibitor Combination in Collaboration with BeiGene



#### Mirdametinib + Lifirafenib

MEKi + RAF dimer inhibitor

RAS/RAF Mutant and Other MAPK Pathway Aberrant Solid Tumors  Significant area of unmet need in cancer patients with RAS/RAF mutations and other MAPK pathway aberrations (approximately 25% of solid tumors)

• Lifirafenib possesses potentially best-in-class profile among RAF dimer inhibitors

 Combination synergy demonstrated across preclinical models harboring a variety of KRAS and NRAS mutations

Phase 1b/2 trial is ongoing in Australia and the US

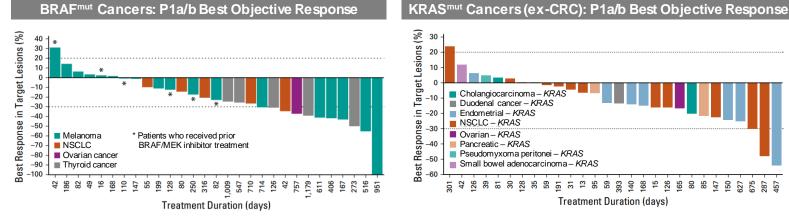
Focused investment until significant clinical validation achieved

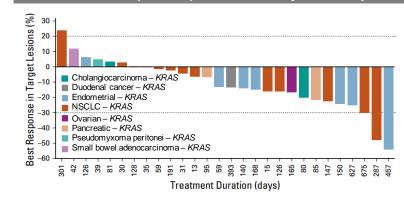
Expect to report initial clinical data in 2021



## Mirdametinib + Lifirafenib: Encouraging Monotherapy Clinical Activity and Strong **Preclinical Combination Data**

Lifirafenib monotherapy clinical activity in BRAF and KRAS mutant cancers

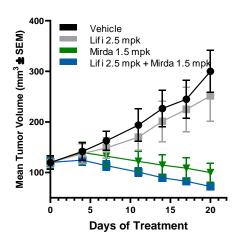


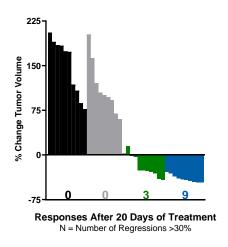


Preclinical synergy demonstrated with mirdametinib and lifirafenib in vitro across RAS mutations and in vivo at clinically relevant doses

NSCLC Cell Line	RAS Mutation	Max $EC_{50}$ shift with mirdametinib combo
Calu-6	K-RAS Q61K	59 fold ↓
SW1573	K-RAS G12C	97 fold ↓
NCI-H23	K-RAS G12C	22 fold ↓
NCI-H2122	K-RAS G12C	21 fold ↓
NCI-H358	K-RAS G12C	18 fold ↓
Calu-1	K-RAS G12C	No shift
Sk-Lu-1	K-RAS G12D	32 fold ↓
A549	K-RAS G12S	11 fold ↓
NCI-H1299	N-RAS Q61K	16 fold ↓

Mirdametinib + Lifirafenib In Vivo Activity (NCI-H358)







1

2

## BGB-3245: Potentially Differentiated Program for Currently Unaddressed *BRAF* Driver Mutations and Fusions



BGB-3245

Mutant BRAF monomer, dimer, and fusion inhibitor

**BRAF**Mutant Solid Tumors

- MapKure is a joint venture between SpringWorks and BeiGene that is advancing BGB-3245, a novel BRAF inhibitor
- BGB-3245 could address BRAF alterations that currently lack targeted therapeutic options (non-V600 BRAF mutations and fusions)

 BGB-3245 has shown preclinical activity against resistance mutations to first generation BRAFV600 inhibitors

Phase 1 trial initiated in 2020 and dose escalation ongoing in Australia and the US

 Industry-leading Scientific Advisory Board chaired by Dr. Neal Rosen of Memorial Sloan Kettering Cancer Center

#### Expect to report initial clinical data in 2021

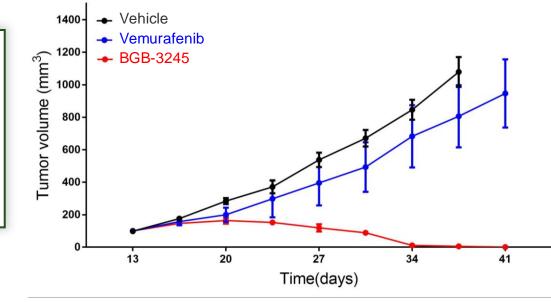


## BGB-3245 Has Demonstrated Encouraging Preclinical Activity

**BRAF** Fusion PDX: In Vivo Tumor Growth Inhibition

BGB-3245 is active in patient-derived xenografts driven by BRAF fusions and non-V600 mutations, where approved BRAF inhibitors do not work

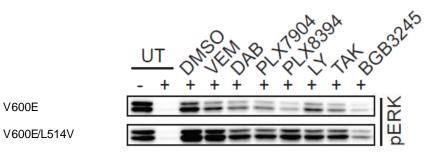
1



- Driver mutations and fusions potentially uniquely targetable by BGB-3245 could account for up to ~5% of all solid tumors
- BGB-3245 also active preclinically against mutant BRAF monomers (e.g., V600)

BGB-3245 is active against resistance mutations that 2 arise in *BRAF* V600 patients treated with approved BRAF inhibitors

pERK Activity in BRAF V600E/L514V Cell Line



- BRAF V600E/L514V is a dabrafenib resistance mutation
- BGB-3245 showed strongest in vitro activity versus other first- and second-generation BRAF inhibitors tested



Source: Rosen presentation, Sixth International RASopathies Symposium: Precision Medicine - From Promise to Practice, 2019; Dankner et al., Oncogene, 2018; Ross et al., IJC, 2016; Dimitriadis et al., J Neurooncol, 2013; Gamett et al., Molecular Cell, 2005; Siegel et al., CA A Cancer J Clin, 2019; Wang et al., Cancer Discovery, 2018.

V600F

# The SpringWorks Opportunity





Well Capitalized to Execute on Important Value-Driving Milestones

## **\$566.6M** Cash, Cash Equivalents & Marketable Securities<sup>(1)</sup>

**No Debt** 

## **NASDAQ: SWTX**

## **48.8M**

**Common Shares Outstanding**<sup>(2)</sup>



(1) As of November 30, 2020.
 (2) Basic common shares outstanding as of November 12, 2020.

## Multiple Milestones Anticipated Across Our Pipeline in 2021

	Indication	Program		<b>Expected Milestone</b>	Timing
Late-Stage Rare Oncology	Desmoid Tumors	Nirogacestat		Phase 3 DeFi topline data in adult desmoid tumor patients	2Q – 3Q 2021
	NF1-Associated Plexiform Neurofibromas	Mirdametinib		Phase 2b ReNeu trial update	1Q 2021
BCMA Combinations	Relapsed / Refractory N Multiple Myeloma	Nirogacestat	+ BLENREP	Report initial Phase 1b data with GSK	2021
			+ Teclistamab	Phase 1 trial initiation with Janssen	Early 2021
			+ PF-06863135	Phase 1b/2 trial initiation with Pfizer	1H 2021
			+ ALLO-715	Phase 1 trial initiation with Allogene	1Q 2021
			+ PBCAR269A	Phase 1 trial initiation with Precision BioSciences	1H 2021
Biomarker- Defined Metastatic Solid Tumors	RAS/RAF Mutant and Other MAPK Pathway Aberrant Solid Tumors	Mirdametinib	+ Lifirafenib	Report initial Phase 1b/2 data with BeiGene	2021
	RAF Mutant Solid Tumors	BGB-3245		Report initial Phase 1 data	2021





as ar

