### UNITED STATES SECURITIES AND EXCHANGE COMMISSION

Washington, D.C. 20549

#### FORM 8-K

#### **CURRENT REPORT**

Pursuant to Section 13 or 15(d) of the Securities Exchange Act of 1934

Date of Report (Date of earliest event reported): December 9, 2019

## SPRINGWORKS THERAPEUTICS, INC.

(Exact name of registrant as specified in its charter)

Delaware (State or other jurisdiction of incorporation) 001-39044 (Commission File Number) 83-4066827 (I.R.S. Employer Identification No.)

100 Washington Blvd Stamford, CT 06902 (Address of principal executive offices, including zip code)

(203) 883-9490 (Registrant's telephone number, including area code)

Not Applicable (Former Name or Former Address, if Changed Since Last Report)

	ck the appropriate box below if the Form 8-K filing is intended to simultaneously satisfy the filing obligation of the registrant under any of the following isions:
	Written communications pursuant to Rule 425 under the Securities Act (17 CFR 230.425)
	Soliciting material pursuant to Rule 14a-12 under the Exchange Act (17 CFR 240.14a-12)
	Pre-commencement communications pursuant to Rule 14d-2(b) under the Exchange Act (17 CFR 240.14d-2(b))
	Pre-commencement communications pursuant to Rule 13e-4(c) under the Exchange Act (17 CFR 240.13e-4(c))
Secu	rities registered pursuant to Section 12(b) of the Act:

Title of each class	Trading Symbol(s)	Name of each exchange on which
		registered
Common Stock, par value \$0.0001 per share	SWTX	The Nasdaq Global Select Market

Indicate by check mark whether the registrant is an emerging growth company as defined in Rule 405 of the Securities Act of 1933 (§ 230.405 of this chapter) or Rule 12b-2 of the Securities Exchange Act of 1934 (§ 240.12b-2 of this chapter).

Emerging growth company ⊠

If an emerging growth company, indicate by check mark if the registrant has elected not to use the extended transition period for complying with any new of	r
revised financial accounting standards provided pursuant to Section 13(a) of the Exchange Act. □	

#### Item 7.01 Regulation FD Disclosure.

SpringWorks Therapeutics, Inc. (the "Company") plans to conduct meetings with investors in which the Company plans to utilize the corporate presentation furnished to this report as Exhibit 99.1 and which is incorporated herein by reference. The presentation will also be made available in the Investors and Media section on the Company's website at www.springworkstx.com.

The information in this report furnished pursuant to Item 7.01 shall not be deemed "filed" for the purposes of Section 18 of the Securities Exchange Act of 1934, as amended (the "Exchange Act"), or otherwise subject to the liabilities of that section. It may only be incorporated by reference in another filing under the Exchange Act or the Securities Act of 1933, as amended, if such subsequent filing specifically references the information furnished pursuant to Item 7.01 of this report.

#### Item 9.01. Financial Statements and Exhibits.

$(\mathbf{d})$	Ex	hi	hi	te

Exhibit No.	Description
<u>99.1</u>	Corporate Presentation furnished by SpringWorks Therapeutics, Inc.

#### **SIGNATURE**


Pursuant to the requirements of the Securities Exchange Act of 1934, the registrant has duly caused this report to be signed on its behalf by the undersigned hereunto duly authorized.

SpringWorks Therapeutics, Inc.

Date: December 9, 2019 By: /s/ Francis I. Perier, Jr.

Francis I. Perier, Jr. Chief Financial Officer





## **Corporate Presentation**

December 2019



NASDAQ: SWTX

### Forward-Looking Statements

This presentation may contain "forward-looking statements" within the meaning of the Private Securities Litigation Reform Act of 1995 relating to our business, operations, and financial conditions, including but not limited to current beliefs, expectations and assumptions regarding the future of our business, future plans and strategies, our development plans, our preclinical and clinical results and other future conditions. Words such as, but not limited to, "look forward to," "believe," "expect," "anticipate," "estimate," "intend," "plan," "would," "should" and "could," and similar expressions or words, identify forward-looking statements. New risks and uncertainties may emerge from time to time, and it is not possible to predict all risks and uncertainties. Any forward-looking statements in this presentation are based on management's current expectations and beliefs and are subject to a number of risks, uncertainties and important factors that may cause actual events or results to differ materially from those expressed or implied by any forward-looking statements contained in this presentation, including, without limitation, statements regarding: (i) the success and timing of our ongoing DeFi and ReNeu clinical trials, (ii) the success and timing of our product development activities and initiating clinical trials, (iii) the success and timing of our collaboration partner's ongoing and planned clinical trials, (iv) our ability to obtain and maintain regulatory approval of any of our product candidates, (v) our plans to research, discover and develop additional product candidates, (vi) our ability to enter into collaborations for the development of new product candidates and scale production, and, (viii) our ability to meet any specific milestones set forth herein.

Except as required by applicable law, we do not plan to publicly update or revise any forward-looking statements contained herein, whether as a result of any new information, future events, changed circumstances or otherwise. Although we believe the expectations reflected in such forward-looking statements are reasonable, we can give no assurance that such expectations will prove to be correct. Accordingly, readers are cautioned not to place undue reliance on these forward-looking statements.

For further information regarding the risks, uncertainties and other factors that may cause differences between SpringWorks' expectations and actual results, you should review the "Risk Factors" section(s) of our filings with the Securities and Exchange Commission.

Certain information contained in this presentation relates to or is based on studies, publications, surveys and other data obtained from third-party sources and our own internal estimates and research. While SpringWorks believes these third-party sources to be reliable as of the date of this presentation, we have not independently verified, and make no representation as to the adequacy, fairness, accuracy or completeness of, any information obtained from third-party sources. In addition, all of the market data included in this presentation involves a number of assumptions and limitations, and there can be no guarantee as to the accuracy or reliability of such assumptions. Finally, while we believe our own internal research is reliable, such research has not been verified by any independent source.



### SpringWorks Therapeutics is a Clinical-Stage Targeted Oncology Company



 Two late-stage rare oncology programs commenced potentially registrational trials in 2019, each supported by strong clinical data

 Three programs addressing large opportunities in genetically defined cancers in collaboration with industry leaders

 Leveraging strong development capabilities and shared-value partnerships to enhance portfolio value and become the partner of choice for industry leaders

 Led by an experienced management team with deep expertise in drug development and commercialization

 Well-capitalized to execute important value-driving milestones across both standalone and partnered programs

Our ambition is to ignite the power of promising science to unleash new possibilities for patients

PROPRIETARY & CONFIDENTIAL



## Demonstrated Leadership Advancing Transformative Therapies

#### Leadership Team



Saqib Islam, J.D. Chief Executive Officer



Jens Renstrup, M.D., MBA Chief Medical Officer



Badreddin Edris, Ph.D. Chief Business Officer




Frank Perier, MBA Chief Financial Officer



Mary Smith, Ph.D. Senior Vice President, Clinical Research and Development

Bamboo



















#### **Board of Directors**

Daniel S. Lynch Chairman of the Board

Freda Lewis-Hall, M.D., DFAPA Pfizer, Executive Vice President Alan Fuhrman Amplyx Pharmaceuticals, Chief Financial Officer

Jeffrey Schwartz
Bain Capital Life Sciences,
Managing Director

Saqib Islam, J.D. SpringWorks Therapeutics, Chief Executive Officer

Stephen Squinto, Ph.D. OrbiMed, Executive Partner

PROPRIETARY & CONFIDENTIAL



## Advancing Diversified Pipeline of Targeted Oncology Programs as Standalone and Combination Therapies



Collaborator Asset

Note: Nirogacestat = PF-03084014 and Mirdametinib = PD-0325901 (both in-licensed from Pfizer).

\* Received Orphan Drug, Fast Track and Breakthrough Therapy Designations.

† Received Orphan Drug and Fast Track Designations.

(1) Being developed by MapKure, LLC, jointly owned by SpringWorks and BeiGene.



### Two Potentially Registrational Trials Ongoing in Rare Oncology Indications



# Nirogacestat Gamma Secretase Inhibitor Desmoid Tumors



# Mirdametinib MEK Inhibitor NF1-Associated Plexiform Neurofibromas

Disease Manifestation	
Current Treatments	
Existing Data	

Regulatory

Designations

**Ongoing Trial** 

- Highly morbid disease that can cause severe pain, disfigurement, and incapacitating loss of physical function
- Currently no FDA approved therapies
   Off-label treatment options provide inconsistent clinical benefit
- Generally well tolerated in over 200 subjects
- Clinical activity observed in desmoid tumor patients (most of whom were heavily pre-treated) in Ph1 and Ph2 trials
- Received FDA Fast Track and Breakthrough Therapy Designations and Orphan Drug Designation from both FDA and European Commission
- Progression-free survival is primary endpoint in ongoing Ph3 trial (DeFi) and is supported by precedent data

- Aggressive tumor growth that can lead to severe pain and functional impairment, most often manifesting in children
- Currently no FDA approved therapies
- · Opportunity for differentiated profile vs. other MEK inhibitors
- Clinical activity and tolerability observed in Ph2 trial in adolescents and adults with NF1-PN
- Received Fast Track Designation from FDA and Orphan Drug Designation from both FDA and European Commission
- Potentially registrational Ph2b trial (ReNeu) is enrolling NF1-PN patients of all ages (pediatrics, adolescents and adults)

Potential to become the first approved therapy in an orphan oncology indication with substantial morbidity

Potentially best-in-class program for large orphan oncology indication with no approved treatments



## Three Programs Addressing Large, Genetically Defined Cancers in Collaboration with Industry Leaders



Expecting to have three programs in large cancer indications in the clinic by 1Q20, each supported by strong preclinical activity in the selected biomarker settings

Includes colorectal, biliary tract and pancreatic tumors.
 Program being developed by MapKure, LLC, jointly owned by SpringWorks and BeiGene.



## Nirogacestat

Desmoid Tumors





## Nirogacestat: A New Paradigm for Patients With Desmoid Tumors

- Nirogacestat is an oral, selective gamma secretase inhibitor with > 9 years of clinical experience (over 200 subjects exposed)
- Clinical activity observed in Phase 1 and Phase 2 trials in desmoid tumors independent of prior lines of therapy and underlying mutation
- Generally well tolerated compound suitable for long term dosing
- Received FDA Fast Track and Breakthrough Therapy Designations and Orphan Drug Designation from both FDA and European Commission
- Phase 3 DeFi trial currently enrolling desmoid tumor patients and FDA has agreed to progression-free survival (PFS) serving as primary endpoint

Update to be provided on Phase 3 DeFi trial in 2H20



## Desmoid Tumors are Highly Morbid Soft Tissue Tumors that are Poorly Responsive to Surgical Interventions and Off-Label Therapies

#### Painful, disfiguring, and disabling condition

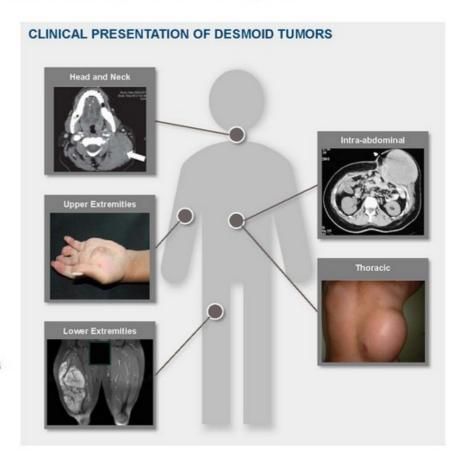
- French Desmoid Advocacy Group Survey (n=102):
  - Presence of pain in 63% of patients
  - Permanent pain in 38% of patients with pain
- Memorial Sloan Kettering/Quintiles PRO tool development patient interviews (n=31):
  - Disfigurement in 81% of patients
  - Restricted range of motion in 68% of patients

#### No currently approved therapies

- Recurrence post-surgical resection of up to 70%
- Off-label systemic therapies (TKIs, chemotherapeutics) associated with a challenging AE profile and inconsistent efficacy
- Physicians often adopt a watchful waiting approach given post-surgical recurrence rates and inconsistent benefit from available off-label systemic therapies

#### ~1,000-1,500 newly incident patients per year in US

- Young patient population, with tumors more commonly diagnosed in the third and fourth decades of life
- Estimated 5,500-7,000 patients actively receiving treatment in the US in any given year



Note: PRO = Patient-reported outcomes
Source: Rigaux et al., Bulletin du Cancer, 2015; Penel et al., European Journal of Cancer, 2017; Tsagozis et al., Annals of Medicine & Surgery, 2017;

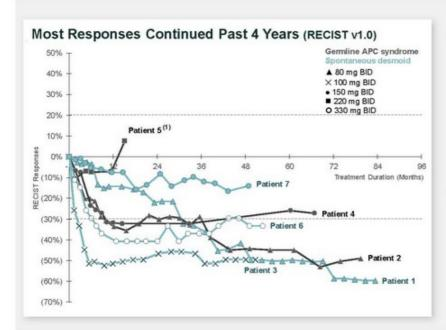
SpringWorks market research.



### Initial Clinical Activity of Nirogacestat Observed in Desmoid Tumors

PHASE 1

PHASE 2 PHASE 3



- Median PFS (mPFS): Not reached by publication date due to lack of tumor progression
  - Disease Control Rate (DCR): 100%
  - Objective Response Rate (ORR): 71.4%
     (5/7 evaluable desmoid patients)
- Median Duration of Treatment was 49.5 months at publication
  - Of the 7 evaluable desmoid patients on study, none discontinued due to AEs (2)

#### All evaluable desmoid tumor patients in the study responded to nirogacestat treatment (1)

Note: Disease control rate is percentage of patients experiencing objective response or stable disease on therapy as measured by RECIST v1.0, Source: Villalobos, Annals of Surgical Oncology, 2018; Messersmith, Clinical Cancer Research, 2015.

(1) Per investigator "the only patient with clinical progression received PF-03084014 (220 mg BID) for 15.2 months and exhibited significant clinical

improvement on therapy."

(2) Across the entire 64 patient Ph1 there were four discontinuations due to treatment-related AEs with a majority occurring during cycle 1



## Encouraging Clinical Activity and Tolerability Observed in NCI-Conducted Phase 2 Trial in a Refractory and Heavily Pre-Treated Patient Population

PHASE 2 Clinical Responses by RECIST v1.1 Mutations: ■APC (germline) ■APC (somatic) ■CTNNB1 T41A ■ CTNNB1 S45F □No mutations (70)

- 13 01 14 ■ CTNNS1 : 10 40
- mPFS: Not reached by publication date due to lack of progression
  - At time of enrollment, all patients had progressing tumors
  - Patients failed a median of 4 prior lines (1-9) of systemic therapy (1)
  - ORR of 29.4% (5/17) with no Progressive Disease
- . 59% of patients remained on treatment >2 years and 71% of patients stayed on drug for >1 year

**Durability and Tolerability with Long-Term Dosing** 

- Median Duration of Treatment was >25 months at publication, with 6 patients continuing to receive nirogacestat as of August 2019 (treatment durations range from 50 to 60 months in these patients)
- Well tolerated; only 1 discontinuation due to AE (grade 2 urticaria not responsive to dose reduction) (2)

#### Shown to arrest tumor growth in a heavily pre-treated patient population (i.e., TKIs, chemo, surgery)

Note: Per RECIST 16/17 patients were evaluable. One treatment cycle = 150 mg BID continuously for 21 days. Patient #1 had a missing baseline measurement (but had MRI). Patient #14 was not evaluable per protocol, withdrew from study after cycle 1 due to travel requirements.

Source: Kummar et al., Journal of Clinical Oncology, 2017.

(1) 71% had received chemotherapy, 65% NSAIDs, and 59% TKIs; 4/5 partial responses had previously failed imatinib or soraferib.

(2) No grade 4 events, all grade 3 events related to hypophosphatemia, a known class effect easily reversible with oral supplements.



### Double-Blind, Placebo-Controlled Phase 3 Trial (DeFi Trial) Has Commenced

PHASE 3

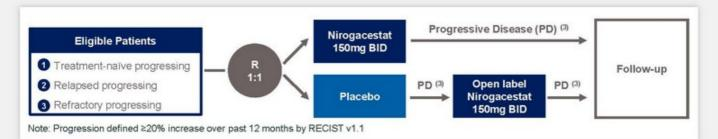
#### **Trial Summary**

- . ~115 patients at ~60 sites in the US and EU
- · Open label extension for patients progressing on placebo
- . 90% powered to show ~12 month PFS difference between nirogacestat and placebo (1)

#### **Summary of Endpoints**



- · Primary Endpoint: Progression-free survival
  - ~50% of placebo patients expected to progress by 8 months <sup>(2)</sup>
  - Study designed to enable a potential interim analysis
- · Secondary: Safety and tolerability, ORR, duration of response, volumetric tumor change (MRI), patient-reported outcomes (PRO)



Key Event	Timing
Phase 3 Initiation	May 2019
Trial Update	2H20
Topline Data Readout	2Q21-3Q21

<sup>(1)</sup> A total of 51 events will provide 90% power and a 1-sided type 1 error rate of 0.025 (1-side hypothesis) to detect a difference between nirogacestat and placebo, assuming the median PFS in the nirogacestat group is 20 months and 8 months in the placebo group.

(2) Assumption based on placebo arm from sorafenib Ph3 trial presented at ASCO 2018.

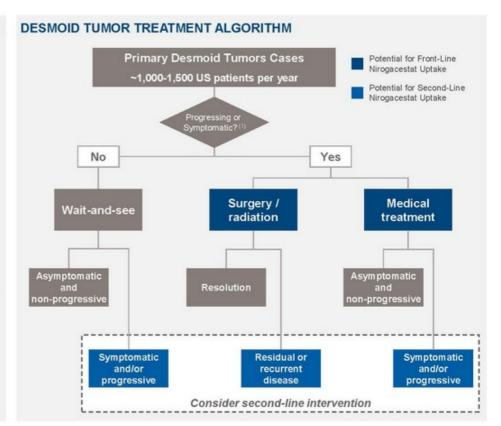
(3) As defined by RECIST v1.1.



### Nirogacestat Has the Potential to Become the Standard of Care Treatment for **Desmoid Tumors**

#### **DESMOID TUMOR MARKET RESEARCH**

- Conducted quantitative and qualitative market research survey of 200+ physicians, each of whom has treated at least 5 desmoid tumor patients over the preceding 5 years
- Physician feedback corroborates published findings of substantial rates of recurrence following surgery
- Survey suggested ~50% of patients receiving a given systemic therapy, such as chemotherapy or a TKI, will not have a satisfactory treatment outcome and will require subsequent treatment
- Up to 90% or more of desmoid tumor patients will receive at least one active intervention, per physician feedback



We estimate 5,500 to 7,000 desmoid tumor patients are actively receiving treatment in the US per year

Note: Treatment algorithm based on published guidelines and physician interviews.

Source: Spring/Vorks market research.

(1) After initial wait-and-see period to determine optimal regimen given level of symptom burden and/or tumor progression



## Nirogacestat + Belantamab Mafodotin

Combination Therapy in Relapsed/Refractory Multiple Myeloma



## Advancing First-in-Class Combination of Nirogacestat with Belantamab Mafodotin in Collaboration with GlaxoSmithKline

Phase 1b Trial Initiating in 1Q20 and Supported by Strong Preclinical Data

~27,000 relapsed/refractory multiple myeloma patients in the US without treatment options



### Nirogacestat + Belantamab Mafodotin

Relapsed/Refractory Multiple Myeloma (RRMM) GSI + BCMA-targeted ADC Belantamab mafodotin is a first-in-class BCMA ADC with demonstrated clinical activity

Strong mechanistic rationale, preclinical data, and clinical data support the combination approach

Phase 1b trial (sub-study of GSK DREAMM-5 platform trial) to begin in 1Q20 with GSK leading clinical operations and assuming all development costs

Opportunity to advance potentially best-in-class combination therapy in area of high unmet need in collaboration with industry leader



## Combination Approach: Using a Gamma Secretase Inhibitor to Potentiate BCMA-Directed Therapies for the Treatment of Multiple Myeloma

#### BCMA has emerged as a promising target in multiple myeloma

Universally expressed on the surface of multiple myeloma cells and clinically validated across modalities

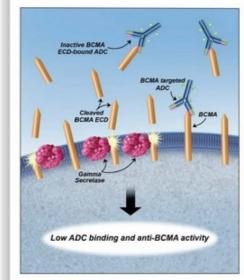
#### Gamma secretase directly cleaves membrane-bound BCMA


- GSI can reduce shedding of BCMA to improve activity of BCMA-directed therapies
- GSI can limit soluble BCMA levels, which act as a 'sink' for BCMA-directed therapies
- GSI can upregulate surface BCMA expression, including in patients that have failed prior BCMA-directed therapies

#### Preclinical and clinical data support combination approach

- Data reproduced with multiple BCMA agents and GSIs, including nirogacestat
- Initial clinical combo data further validate the contribution of GSI to BCMA efficacy

#### MECHANISM OF ACTION OF NIROGACESTAT + BELANTAMAB MAFODOTIN



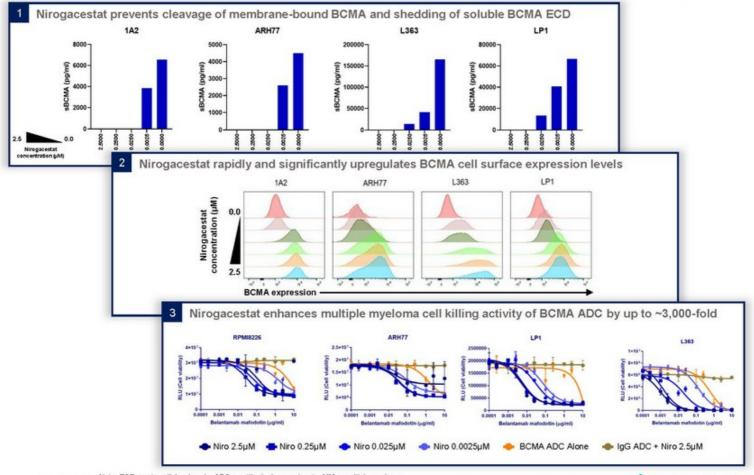


#### Nirogacestat has the potential to become a best-in-class potentiator of BCMA-directed therapies

Source: Cowan et al., Abstract #204 "Efficacy and Safety of Fully Human Bcma CAR T Cells in Combination with a Gamma Secretase Inhibitor to Increase Bcma Surface Expression in Patients with Relapsed or Refractory Multiple Myeloma", ASH 2019; Eastman et al., Abstract #4401 "Synergistic Activity of Belantamab Mafodotin (anti-BCMA immuno-conjugate) with Nirogacestat (PF-03084014, gamma-secretase inhibitor) in Bcma-Expressing Cancer Cell Lines", ASH 2019; Green et al., Abstract #1956 "Response to Bcma CAR-T Cells Correlates with Pretreatment Target Antigen Density and Is Improved By Small Molecule Inhibition of Gamma Secretase", ASH 2019; Laurent et al., Nat. Comm., 2015; Pont et al., Blood, 2019.



## Nirogacestat Prevents BCMA Shedding, Upregulates BCMA Expression, and Shows Synergistic Cell Killing with BCMA ADC in Human MM Cell Lines



PROPRIETARY & Note: ECD = extracellular domain; ADC = antibody-drug conjugate; MM = multiple myeloma.

Source: Eastman et al., Abstract #4401 "Synergistic Activity of Belantamab Mafodotin (anti-BCMA immuno-conjugate) with Nirogacestat (PF-03084014, gamma-secretase inhibitor) in Bcma-Expressing Cancer Cell Lines", ASH 2019.



## Mirdametinib

NF1-Associated Plexiform Neurofibromas





## Mirdametinib: Potential Best-in-Class Therapy for Patients with NF1-PN

- Mirdametinib is an oral, small molecule MEK1/2 inhibitor with clinical validation and over 200 subjects exposed to date
- Encouraging results from Phase 2 investigator-initiated trial in adolescents and adults with NF1-associated plexiform neurofibromas (NF1-PN)
- Compound potency and optimized dose/schedule may allow for a potentially differentiated profile versus other MEK inhibitors
- FDA granted Orphan Drug Designation (NF1) and Fast Track Designation (NF1-PN), and European Commission granted Orphan Drug Designation (NF1)
- Phase 2b ReNeu trial currently enrolling both adult and pediatric patients, and regulatory precedent allows for single-arm trial to be potentially registrational

Phase 2b ReNeu trial update expected 4Q20-1Q21



## Plexiform Neurofibromas Are Painful, Disfiguring Tumors That Grow Along Peripheral Nerve Sheaths

## NF1-PN are a painful and devastating condition with significant morbidities

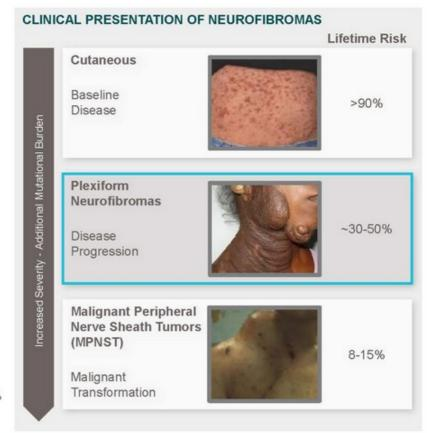
- Mutations in NF1 gene cause loss of neurofibromin, a key repressor of the MAPK pathway, leading to uncontrolled tumor growth across the body
- NF1-PN are tumors that grow along the nerves and can lead to extreme pain and disfigurement
- NF1 can have significant co-morbidities, including neurocognitive deficits and developmental delays

#### No currently approved therapies

- Infiltrative growth pattern along nerves make successful surgical resection challenging and surgery can lead to permanent nerve damage and disfigurement
- · Off-label systemic therapies deemed inadequate

#### ~100,000 NF1 patients in the United States

- ~30-50% lifetime risk of developing plexiform neurofibromas in NF1 population
- NF1-PN can malignantly transform into MPNST, a diagnosis that has a 12-month survival rate of under 50%



#### MEK inhibitors are rapidly emerging as a validated class for the treatment of NF1-PN

21 PROPRIETARY & CONFIDENTIAL

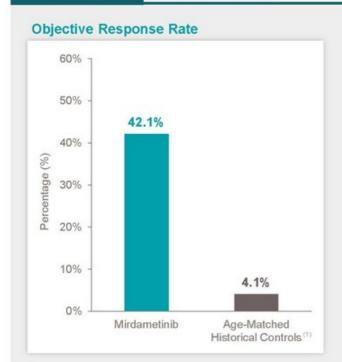
Source: Kim et al., Sarcome, 2017.



## Mirdametinib: Encouraging Phase 2 Results with Potentially Differentiated Safety Profile vs. Other MEK Inhibitors

PHASE 2

PHASE 2E



#### Trial Design and Clinical Activity



- 19 patients with inoperable and symptomatic or growing PNs, ages 16-39 years (median age: 24)
- 2 mg/m² (up 4 mg BID) administered via intermittent (3 week on/1 week off) dosing schedule
- 8/19 (42%) responders, prospectively defined as ≥ 20% tumor reduction by course 12 of treatment

#### **Tolerability**

- 5 dose reductions, all due to Gr2 events: rash (2), nausea (1), fatigue (1) and pain (1)
- No Gr4 events; 7 treatment-emergent Gr3 events reported in 5
  patients; only 2 events (pain in the same patient) were considered
  treatment-related by the investigator
- Dose and schedule minimized historical class toxicities observed with other MEK inhibitors

We believe that mirdametinib has the opportunity to demonstrate a more tolerable safety profile than other MEK inhibitors

Source: Weiss, Children's Tumor Foundation 2017 Annual Meeting Presentation.

(1) In Nguyen et al. 2012, 95 NF1-PN patients had the volumes of single PN lesions monitored over time. Of these patients, 69 were greater than 16 years of age at the time of the initial assessment (range: 16.1 to 62.6 years), representing a total of 146 NF1-PN lesions. The duration of follow-up between scans ranged from 1.05 to 4.10 years (average: 2.40 years). Of the 146 lesions monitored, 6 were documented to have had a volumetric decrease of ≥20% (4.1%).



### Single-Arm Phase 2b Trial (ReNeu Trial) Has Commenced

DHASE

PHASE 2B

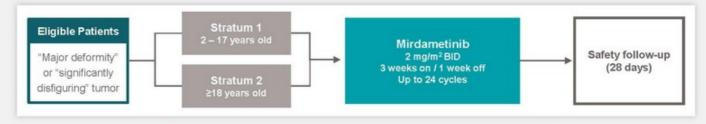
#### **Trial Summary**

- Expected to enroll ~100 patients in 2 strata (pediatrics, adults) across ~50 sites in North America
- 2 mg/m<sup>2</sup> BID dosing with intermittent 3 weeks-on, 1 week-off schedule (4-week course) for up to 24 cycles
  - Maximum dose of 4 mg BID

#### **Summary of Endpoints**



- · Primary Endpoint: Objective response rate (ORR)
- Secondary Endpoints: Safety and tolerability, duration of response, overall quality of life (QoL) and change and effect of pain on QoL as measured by Pediatric Quality of Life Inventory



Key Event	Timing
Pre-IND Meeting	August 2018
Phase 2b Initiation	October 2019
Trial Update	4Q20-1Q21

Treatment duration and trial populations designed to demonstrate full potential of mirdametinib in NF1-PN

PROPRIETARY & CONFIDENTIAL



## Mirdametinib + Lifirafenib

Combination Therapy in RAS/RAF Mutant and Other MAPK Pathway Aberrant Solid Tumors



## Advancing Potentially Best-in-Class MEK/RAF-Dimer Inhibitor Combination in Collaboration with BeiGene

Phase 1b Trial Ongoing with Trial Update Expected in 2020



### Combination Approach: Vertical MAPK Pathway Inhibition to Address **RAS-Mutant Solid Tumors**

#### No currently approved targeted therapies for **RAS** mutant cancers

- RAS mutations account for approximately 25% of all solid tumors, >200k newly incident US patients annually
- Patients with RAS mutations typically have poor prognoses or outcomes

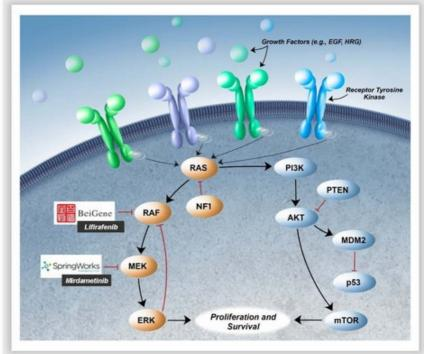
#### Lifirafenib is a RAF dimer inhibitor

- Targets hetero- and homo-dimeric forms of RAF and all RAF isoforms, unlike prior RAFi, which only inhibited monomeric signaling in BRAF V600E mutants
- MEK/RAF vertical inhibition can abrogate the MAPK negative feedback loops that result from targeting a single node

#### Combo allows for opportunity to meaningfully enhance monotherapy activity

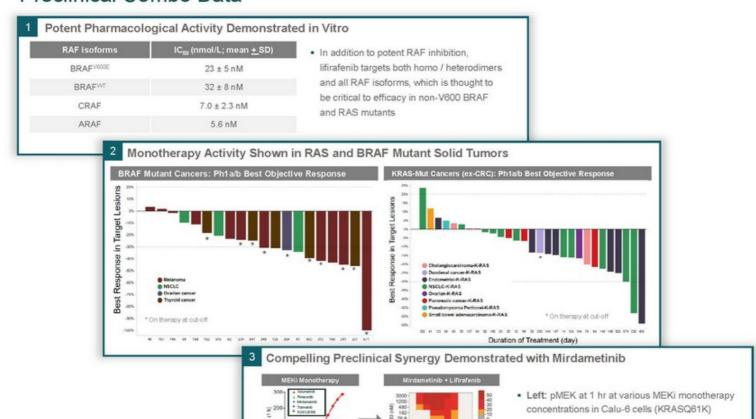
Lifirafenib Ph1 conducted in Australia showed monotherapy activity in RAS and RAF mutant tumors, which preclinical data suggest may be enhanced with addition of mirdametinib

## MECHANISM OF ACTION OF MIRDAMETINIB + LIFIRAFENIB






## Mirdametinib + Lifirafenib: Encouraging Monotherapy Activity and Strong Preclinical Combo Data



PROPRIETARY &

Source: Desai presentation, "A Phase IB study of RAF dimer inhibitor BGB-283 in patients with B-RAF or K-RAS/N-RAS mutated solid tumors," AACR 2017; Tang et al., Mol Cancer Ther, 2015; Yuan et al., Abstract #869; "BGB-283 effectively enhances MEK inhibitor induced tumor suppression in RAS mutant cancers", AACR 2015.



 Right: Addition of lifirafenib improved mirdametinib activity in Calu-6 cells

## Patients Currently Being Enrolled in the Dose-Escalation Portion of the Phase 1b Study

#### PHASE 1B

#### **Study Summary**

- Adaptive Ph1b study in patients with advanced/refractory cancers harboring KRAS, NRAS and BRAF mutations and other MAPK aberrations
- Trial commenced in Australia in May 2019 and US IND opened in July 2019; additional clinical sites to be opened
- BeiGene leading clinical operations

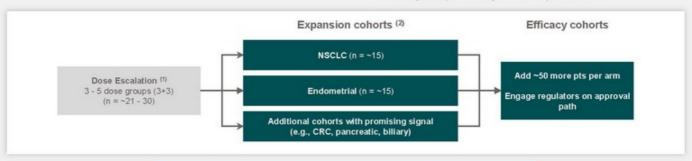
#### **Summary of Endpoints**

#### Part A

- Primary Endpoint: Safety and tolerability, maximum tolerated dose/recommended Phase 2 dose
- Secondary Endpoints: PK profile of combination, efficacy measures (ORR, duration, DCR, PFS, OS)

#### Part B

· Primary Endpoint: Objective response rate



Key Event	Timing
Phase 1b Initiation	May 2019
Trial Update	2020
Efficacy Arm Decisions	4Q20-1Q21

PROPRIETARY 8

(1) Recruitment of no more than 50% with CRC or pancreatic cancer. Baseline tissue from either fresh tumor or archived tissue is mandatory for mutational and biomarker analysis.





BGB-3245

RAF Mutant Solid Tumors



## BGB-3245: Potentially Differentiated Program for Currently Unaddressed RAF Driver Mutations

Phase 1 Dose Escalation and Expansion Trial Expected to Initiate in 1Q20

BGB-3245 is a novel RAF inhibitor being advanced in collaboration with BeiGene through MapKure, a newly formed, jointly owned entity

SpringWorks / BeiGene

BGB-3245 could address RAF alterations that currently lack targeted therapeutic options (newly described mutations and fusions)

BGB-3245 (via MapKure)

RAF Mutant Solid Tumors

RAF fusion and dimer inhibitor

Preclinical activity demonstrated in tumor models with clinically-relevant biomarkers

Preclinical package completed and Phase 1 trial expected to initiate in Australia in 1Q20, followed by submission of US IND thereafter

Industry-leading Scientific Advisory Board guiding program and highlighted by Dr. Neal Rosen of Memorial Sloan Kettering Cancer Center

SpringWorks

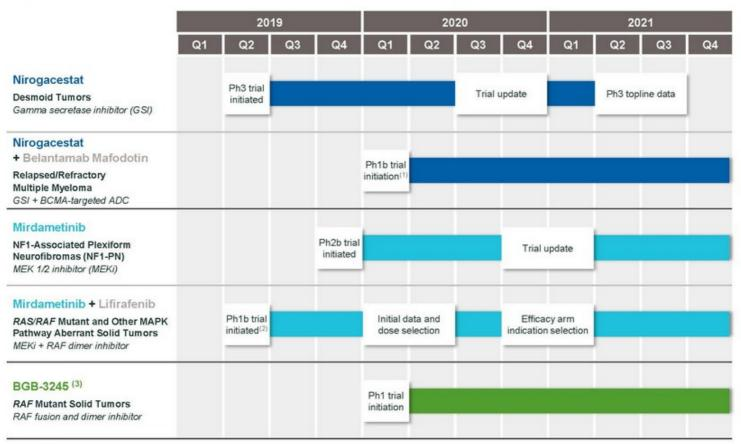
PROPRIETARY & CONFIDENTIAL

## The SpringWorks Opportunity





## Pipeline is Rich in Near-Term Anticipated Catalysts



Collaborator Asset

Phase 1b clinical trial evaluating belantamab mafodotin in combination with nirogacestat in patients with relapsed or refractory multiple myeloma will be examined as a sub-study in GlavoSmithKline's DREAMM-5 platform trial.
 Clinical trial being conducted by BeiGene.
 Program being developed by MapKure, LLC, jointly owned by SpringWorks and BeiGene.



## Financial Highlights

Over \$400M raised in gross proceeds since company formation in 2017 \$228M

**Private Financing Proceeds** 

\$186M

September 2019 IPO Proceeds

Current cash position expected to fund operations through 2022, enabling completion of 5 ongoing clinical trials

\$344M

Cash & Cash Equivalents(1)

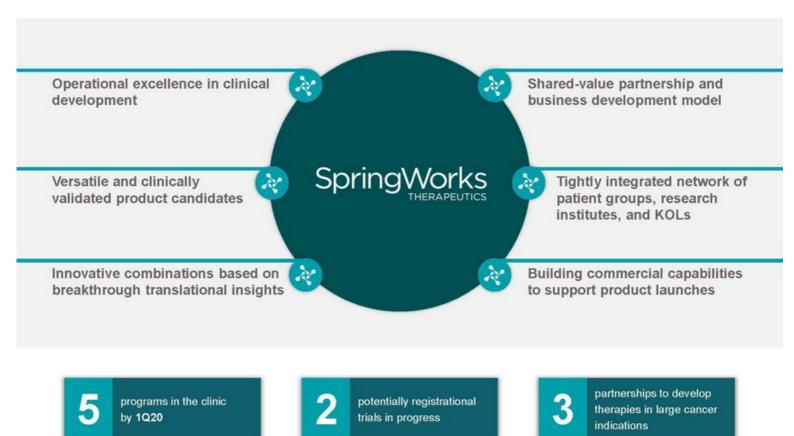
No Debt

43.0M

Common Shares Outstanding(2)



## SpringWorks is Advancing a Diversified Portfolio of Targeted Oncology Therapies on the Path Towards Becoming a Commercial-Stage Company



PROPRIETARY &



